DPDT SUBMINIATURE SIGNAL RELAY

FEATURES


- SMT and THT mounting available
- High dielectric and surge voltage:
- 2.5 kV surge (per Bellcore TA-NWT-001089)
- 1.5 kV surge (per FCC Part 68)
- 1,000 Vrms, open contacts
- 1,600 Vrms, coil to contacts
- Conforms to IEC60950 / EN41003 spacing and high break down voltage
- · Monostable and bistable (latching) versions available
- Minimum switching load 10 mV, 10 μA
- Low power consumption: 79 mW pickup
- Stable contact resistance for low level signal switching GENERAL DATA
- · Epoxy sealed
- UL, CUR file E43203



Arrangement	DPDT (2 Form C)				
Ratings	Resistive load:				
	Max. switched power: 60 W or 62.5 VA Max. switched current: 2 A Max. switched voltage: 220 VDC* or 250 VAC * Note: If switching voltage is greater than 30 VDC, special precautions must be taken. Please contact the factory.				
Rated Load UL, CUR	0.5 A at 125 VAC, resistive, 40°C, 100k cycles 2 A at 30 VDC, resistive, 40°C, 100k cycles 1 A at 30 VDC, resistive, 85°C, 100k cycles				
Material	Silver nickel gold plated				
Resistance	< 70 milliohms initially				

COIL

Power			
At Pickup Voltage (typical)	Monostable: 79 mW (1.5 - 12 VDC) Monostable: 113 mW (24 VDC)		
	Bistable latching: 57 mW (1.5 - 12 VDC) Bistable latching: 113 mW (24 VDC)		
Max. Continuous Dissipation	570 mW at 20°C (68°F) ambient		
Temperature Rise (at nominal voltage)	40°C (72°F) (3 - 12 VDC) 50°C (90°F) (24 VDC)		
Temperature	Max. 155°C (311°F) Class F		



Life Expectancy	Minimum operations			
Mechanical	1 x 10 ⁸			
Electrical	1 x 10 ⁵ at 0.5 A 125 VAC Res.			
Liectrical	1 x 10 ⁵ at 2 A 30 VDC Res.			
Operate Time (max.)	3 ms at nominal coil voltage			
. , ,	3 ms at nominal coil voltage			
Release Time (max.)	3 ms at nominal coil voltage			
	(with no coil suppression)			
Dielectric Strength	1600 Vrms coil to contacts			
(at sea level for 1 min.)	1800 Vrms between contact sets			
	1000 Vrms between open contacts			
Surge Voltage				
Coil to contacts	2500 V (at 2/10 µs)			
Open contacts	1500 V (at 10/160 μs)			
Insulation	1000 megohms min. at 20°C, 500 VDC,			
Resistance	50% RH			
Dropout	Greater than 10% of nominal coil voltage			
Ambient Temperature	At nominal coil voltage			
Operating	-40°C (-40°F) to 85°C (185°F)			
Vibration	3.3 mm DA at 10-55 Hz			
Shock	75 g operating, 100 g damage			
Enclosure	LCP			
Terminals	Tinned copper alloy, P.C.			
Max. Solder Temp.	270°C (518°F)			
Max. Solder Time	5 seconds			
Max. Solvent Temp.	80°C (176°F)			
Max. Immersion Time	30 seconds			
Weight	0.8 grams			
Packing unit in pcs	50 per plastic tube / 4000 per carton box			
	900 per reel / 3600 per carton box			

NOTES

- 1. All values at 20°C (68°F)
- 2. Relay may pull in with less than "Must Operate" value.
- 3. Relay has fixed coil polarity.
- 4. Specifications subject to change without notice.

ZETTLER electronics GmbH . A ZETTLER GROUP Company

Junkersstr. 3, D-82178 Puchheim, Germany

+49 89 800 97-0 office@ZETTLERelectronics.com +49 89 800 97-200 www.ZETTLERelectronics.com fax:

AZ8521_

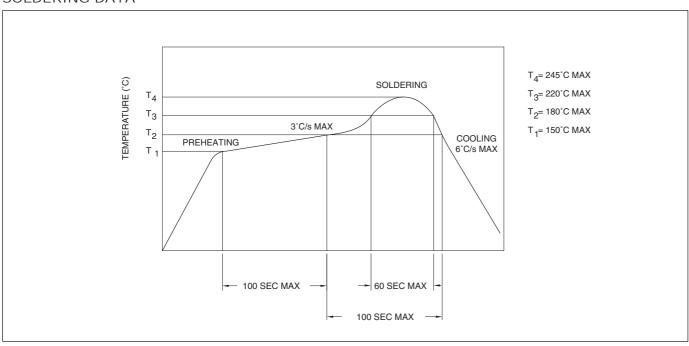
RELAY ORDERING DATA

NON-LATCHING VERSION						
COIL SPECIFICATIONS			ORDER NUMBER			
Nominal Coil VDC	Must Operate VDC	Max. Continuous VDC	Coil Resistance Ohm ± 10	тнт	SMT	SMT Short Leg*
1.5	1.13	2.2	16	AZ8521-1.5	AZ8521S-1.5	AZ8521S1-1.5
3	2.25	4.5	64.3	AZ8521-3	AZ8521S-3	AZ8521S1-3
4.5	3.38	6.7	145	AZ8521-4.5	AZ8521S-4.5	AZ8521S1-4.5
5	3.75	7.5	178	AZ8521-5	AZ8521S-5	AZ8521S1-5
6	4.5	9.0	257	AZ8521-6	AZ8521S-6	AZ8521S1-6
9	6.75	13.5	579	AZ8521-9	AZ8521S-9	AZ8521S1-9
12	9.0	18.0	1,028	AZ8521-12	AZ8521S-12	AZ8521S1-12
24	18.0	36.0	2,880	AZ8521-24	AZ8521S-24	AZ8521S1-24

LATCHING VERSION							
COIL SPECIFICATIONS			ORDER NUMBER*				
Nominal Coil VDC	Set/Reset VDC	Max. Continuous VDC	Coil Resistance Ohm ± 10	ТНТ	SMT	SMT Short Leg*	
1.5	1.13	2.2	22.5	AZ8521P-1.5	AZ8521PS-1.5	AZ8521PS1-1.5	
3	2.25	4.5	90	AZ8521P-3	AZ8521PS-3	AZ8521PS1-3	
4.5	3.38	6.7	203	AZ8521P-4.5	AZ8521PS-4.5	AZ8521PS1-4.5	
5	3.75	7.5	250	AZ8521P-5	AZ8521PS-5	AZ8521PS1-5	
6	4.5	9.0	360	AZ8521P-6	AZ8521PS-6	AZ8521PS1-6	
9	6.75	13.5	810	AZ8521P-9	AZ8521PS-9	AZ8521PS1-9	
12	9.0	18.0	1,440	AZ8521P-12	AZ8521PS-12	AZ8521PS1-12	
24	18.0	36.0	2,880	AZ8521P-24	AZ8521PS-24	AZ8521PS1-24	

^{*} Add suffix "TR" at the end of order number for reel packing. (Only available for SMT)

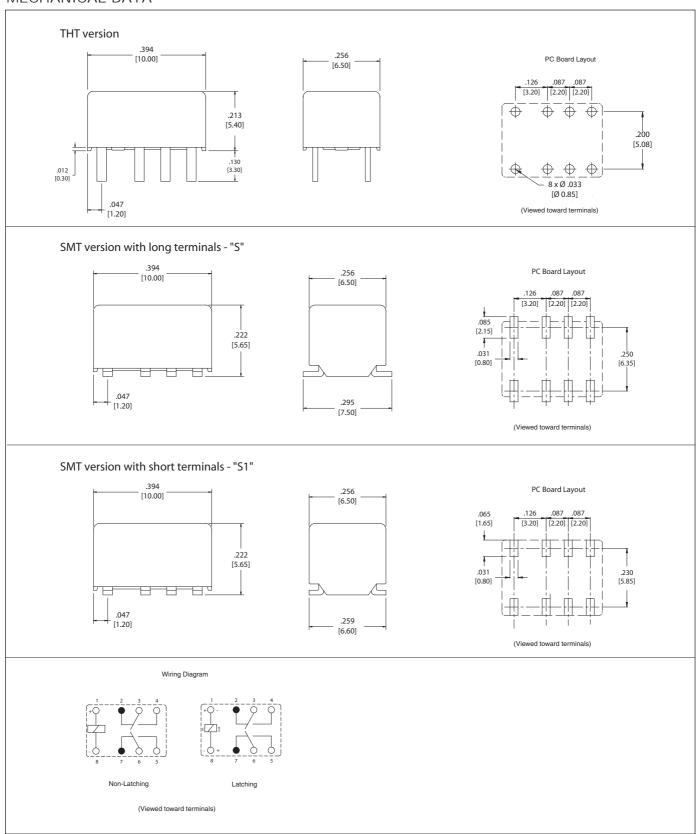
SOLDERING DATA



ZETTLER electronics GmbH . A ZETTLER GROUP COMPANY

AZ8521

MECHANICAL DATA



Dimensions in inches with metric equivalents in parentheses. Tolerance: \pm .016"

AZ8521__

PACKAGING

